


Electric version

(code ZRF007)



Product code SBSE#DX160STBARGW2

SBSE#DX160ST Article code specified in the price table

BARG Colour/finish code specified in the Official TUBES COLOUR CHART

Rh Flap

ADDITIONAL COLOUR CHARGES

Finishes and Anodizing see page. 5 or the colour table provided at the end of this price list.


SBSE - STEP-by-STEP - SINGLE Module ELECTRIC version

Flap on Left	Flap on Right	H (cm)	L (cm)	Electrical Resistance (Watts)	Price ** (€)
hmml	hever				
SBSE#SX120	SBSE#DX120	120,0	31,7	400 W	
SBSE#SX140	SBSE#DX140	140,0	31,7	500 W	
SBSE#SX160	SBSE#DX160	160,0	31,7	550 W	
SBSE#SX180	SBSE#DX180	180,0	31,7	600 W	
SBSE#SX200	SBSE#DX200	200,0	31,7	700 W	

^{**} Standard colouring: code BARG - Wrinkled White; code 907R - Wrinkled Aluminium Grey; code GRAN - Metallic Wrinkled Anthracite Grey. Non-standard colors: All the MATT finishes in the Tubes color chart, with a 25% surcharge on the price of the standard colors.

STEP BY STEP accessories





Hook code ZASBSG#AP..

Towel rail code ZASBSG#PS...

Code	Description	Finishes	Price (€)
ZASBS#AP ZASBS#PS	COLORURED hook for STEP-BY-STEP Towel rail L.32,5 x 4,0 cm for STEP-BY-STEP COLOURED	Tubes Colours* cat. C0, C1, C2, C3	
ZASBSG#AP ZASBSG#PS	GALVANIC hook for STEP-BY-STEP Towel rail L.32,5 x 4,0 cm for STEP-BY-STEP GALVANIC	Galvanic finish cat. G0, G1, G2, G3 and G5 (except brushed)	

ELECTRIC CONTROLS

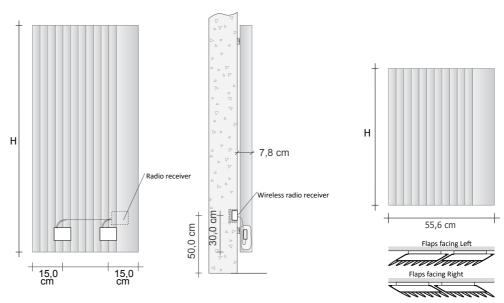
Electric control is via the use of the ZRF007 thermostat which regulates the room temperature by interacting with up to a maximum of 5 radiators.

	Code	Description	Finishes	Price (€)
TUDES + Cod. ZRF007	ZRF007	Radio frequency Room Thermostat Kit with weekly programmer for wall mounting, wireless and certified ECOdesign. The Kit includes the wall box radio frequency receiver which must strictly be installed.	White	



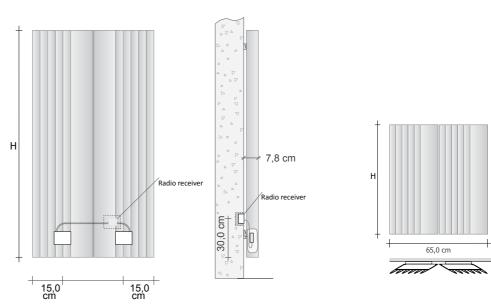


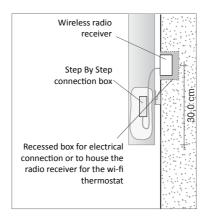
DOUBLE module version



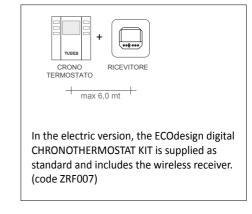


DIVERGENT Version





Electric version



ADDITIONAL COLOUR CHARGES

Finishes and Anodizing see page. 5 or the colour table provided at the end of this price list.

SBS2E - STEP-by-STEP - DOUBLE Module ELECTRIC version

		н	L	Electrical Resistance	Price ** (€)
Flap on Left	Flap on Right	(cm)	(cm)	(Watts)	(0)
hum	panag				
SBS2E#SX120	SBS2E#DX120	120,0	55,6	800 W	
SBS2E#SX140	SBS2E#DX140	140,0	55,6	1000 W	
SBS2E#SX160	SBS2E#DX160	160,0	55,6	1100 W	
SBS2E#SX180	SBS2E#DX180	180,0	55,6	1200 W	
SBS2E#SX200	SBS2E#DX200	200,0	55,6	1400 W	

^{**} Standard colouring: code BARG - Wrinkled White; code 907R - Wrinkled Aluminium Grey; code GRAN - Metallic Wrinkled Anthracite Grey. Non-standard colors: All the MATT finishes in the Tubes color chart, with a 25% surcharge on the price of the standard colors.


SBS2E - STEP-by-STEP - DIVERGENT Module ELECTRIC version

REVERSE FLAPS	H (cm)	L (cm)	Electrical Resistance (Watts)	Price ** (€)
formed formal	Λ-,	(3)		
SBS2EV#120	120,0	65,0	800 W	
SBS2EV#140	140,0	65,0	1000 W	
SBS2EV#160	160,0	65,0	1100 W	
SBS2EV#180	180,0	65,0	1200 W	
SBS2EV#200	200,0	65,0	1400 W	

^{**} Standard colouring: code BARG - Wrinkled White; code 907R - Wrinkled Aluminium Grey; code GRAN - Metallic Wrinkled Anthracite Grey. Non-standard colors: All the MATT finishes in the Tubes color chart, with a 25% surcharge on the price of the standard colors.

STEP BY STEP accessories





Hook code ZASBSG#AP...

Towel rail code ZASBSG#PS...

Code	Description	Finishes	Price (€)
ZASBS#AP ZASBS#PS	COLORURED hook for STEP-BY-STEP Towel rail L.32,5 x 4,0 cm for STEP-BY-STEP COLOURED (*)	Tubes Colours* cat. C0, C1, C2, C3	
ZASBSG#AP ZASBSG#PS	GALVANIC hook for STEP-BY-STEP Towel rail L.32,5 x 4,0 cm for STEP-BY-STEP GALVANIC (*)	Galvanic finish cat. G0, G1, G2, G3 and G5 (except brushed)	

^(*) NOT available for the DIVERGENT version

ELECTRIC CONTROLS

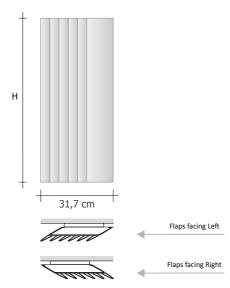
Electric control is via the use of the ZRF007 thermostat which regulates the room temperature by interacting with up to a maximum of 5 radiators.

	Code	Description	Finishes	Price (€)
TUDES + Cod. ZRF007	ZRF007	Radio frequency Room Thermostat Kit with weekly programmer for wall mounting, wireless and certified ECOdesign. The Kit includes the wall box radio frequency receiver which must strictly be installed.	White	

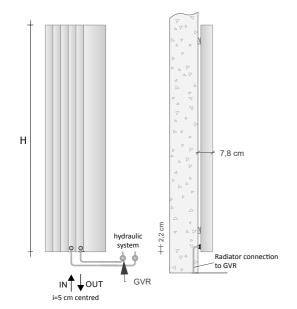




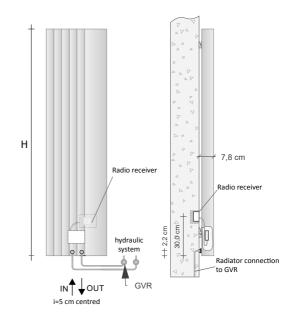
SINGLE module version



HYDRAULIC version



MIXED version (Hydraulic+Electric)




R05

Standard Rear connector

available at no additional charge. Connection to the system via Remote Valve Assembly (GVR) supplied as an accessory.

5 cm centred interaxis



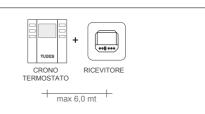
External connector

traditional type supplied with an additional charge of €70.00

Connection to the system via traditional valves supplied as an accessory.

5 cm centred interaxis

Electric version



In the MIXED version, the ECOdesign digital CHRONOTHERMOSTAT KIT NOT including the wireless receiver is supplied with a surcharge (code ZRF007).

Product code SBS#SX180R05STBARGR12-SBS2#SX180R05STBARGR12

SBS#SX180-SBS2#SX180 Article code specified in the price table

Colour/finish code specified in the Official TUBES COLOUR CHART

R12

LEFT Flap

ADDITIONAL COLOUR CHARGES

Finishes and Anodizing see page. 5 or the colour table provided at the end of this price list.


SBS / SBSM - STEP-by-STEP - SINGLE module HYDRAULIC / MIXED version

HYDRAULIC version		MIXED version		Electrical* H L Resistance		Heat output in Watts COLOURED version		Price ** Hydraulic	Price ** Mixed	
Flap on Left	Flap on Right	Flap on Left	Flap on Right	(cm)	(cm)	(Watts)	ΔT. 50°C	ΔT. 30°C	Version	Version
hmml	paran	hand	passaf							
SBS#SX120	SBS#DX120	SBSM#SX120	SBSM#DX120	120,0	31,7	400 W	401	209		
SBS#SX140	SBS#DX140	SBSM#SX140	SBSM#DX140	140,0	31,7	500 W	476	251		
SBS#SX160	SBS#DX160	SBSM#SX160	SBSM#DX160	160,0	31,7	550 W	458	290		
SBS#SX180	SBS#DX180	SBSM#SX180	SBSM#DX180	180,0	31,7	600 W	614	324		
SBS#SX200	SBS#DX200	SBSM#SX200	SBSM#DX200	200,0	31,7	700 W	675	355		

^{*} Heating element for the MIXED version

STEP BY STEP accessories





Hook code ZASBSG#AP...

Towel rail code ZASBSG#PS...

Code	Description	Finishes	Price (€)
ZASBS#AP ZASBS#PS	COLORURED hook for STEP-BY-STEP Towel rail L.32,5 x 4,0 cm for STEP-BY-STEP COLOURED	Tubes Colours* cat. C0, C1, C2, C3	
ZASBSG#AP ZASBSG#PS	GALVANIC hook for STEP-BY-STEP Towel rail L.32,5 x 4,0 cm for STEP-BY-STEP GALVANIC	Galvanic finish cat. G0, G1, G2, G3 and G5 (except brushed)	

Standard convertible valves - Z1TLNR



ZIILININ			
Code	Description	Finishes	Price (€)
Z1TLNR#ANR12	Paired Valve + Lockshield - Copper angle 1/2" and/or Multi-layer 1/2"	Standard White Colour C1/C2/C3	
2 x Z1RAC#R12CRO	Paired 12 mm copper pipe unions	Glossy Chrome	
ZRCF2#	Kit with pipe collars for Radiator	Glossy Chrome	

Remote valve assembly – GVRFor more information on the choice of valves, see p. 312



Code	Description	Finishes	Price (€)				
GVR#1 GVRTG#1	RECESSED Valve that can be fitted with a thermostat and Lockshield assembly for REMOTE connection RECESSED thermostatic valve and Lockshield assembly for REMOTE connection*	Chromed Plated					
GVRC#1 GVRTC#1	RECESSED Valve that can be fitted with a thermostat and Lockshield assembly for REMOTE connection RECESSED thermostatic valve and Lockshield assembly for REMOTE connection*	Coloured Coloured					
Plated finishes: See table of Tubes special finishes							

Colored Finishes: see categories CO, C1, C2 and C3 of the Tubes color chart * The price does not include the cost of the thermostatic head (see page 320)

^{**} Standard colour: code BARG - Wrinkled White; code 907R - Wrinkled Grey Aluminium; code GRAN - Wrinkled Charcoal Metallic Grey; code 804R Wrinkled Copper Brown; code AVOR Wrinkled Ivory. NON-standard colours: All MATT finishes of Tubes colour chart with 25% additional charge on the standard finishes price.



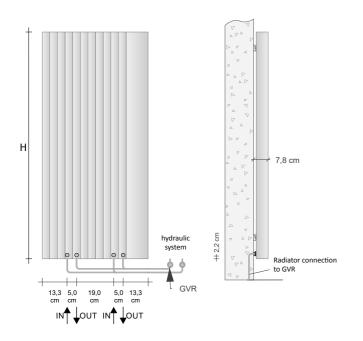




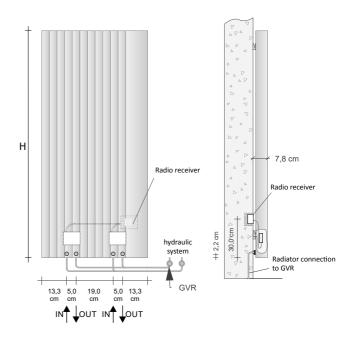
Н 55,6 cm Flaps facing Left

DOUBLE module version

HYDRAULIC version




MIXED version (Hydraulic+Electric)



Rear connector R05

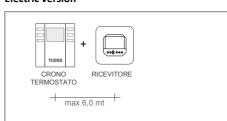
(DOUBLE connection at the rear as per the diagram below, supplied as standard without any additional charge, ONLY CONNECTION METHOD AVAILABLE in the DOUBLE Module version)



DOUBLE Standard Rear Connector available at no additional charge

Connection to the system via Remote Valve Assembly (GVR) supplied as an accessory.

Electric version



In the MIXED version, the ECOdesign digital CHRONOTHERMOSTAT KIT NOT including the wireless receiver is supplied with a surcharge (code ZRF007).

Product code SBS2#SX180R05STBARGR12W3-SBS2M#SX180R05STBARGR12W8

SBS2#SX180-SBS2M#SX180 Article code specified in the price table

Colour/finish code specified in the Official TUBES COLOUR CHART

R12

LEFT Flap

ADDITIONAL COLOUR CHARGES

Finishes and Anodizing see page. 5 or the colour table provided at the end of this price list.


SBS2 / SBS2M - STEP-by-STEP - DOUBLE module HYDRAULIC / MIXED version

HYDRAULIC version		MIXE	Electrical* H L Resistance		Heat output in Watts COLOURED version		Price ** Hydraulic	Price ** Mixed		
Flap on Left	Flap on Right	Flap on Left	Flap on Right	(cm)	(cm)	(Watts)	ΔT. 50°C	ΔT. 30°C	Version	Version
hmml	parag	hand	paray							
SBS2#SX120	SBS2#DX120	SBS2M#SX120	SBS2M#DX120	120,0	55,6	800 W	802	418		
SBS2#SX140	SBS2#DX140	SBS2M#SX140	SBS2M#DX140	140,0	55,6	1000 W	952	502		
SBS2#SX160	SBS2#DX160	SBS2M#SX160	SBS2M#DX160	160,0	55,6	1100 W	1096	580		
SBS2#SX180	SBS2#DX180	SBS2M#SX180	SBS2M#DX180	180,0	55,6	1200 W	1228	648		
SBS2#SX200	SBS2#DX200	SBS2M#SX200	SBS2M#DX200	200,0	55,6	1400 W	1350	710		_

^{*} Heating element for the MIXED version

STEP BY STEP accessories





Hook code ZASBSG#AP...

Towel rail code ZASBSG#PS...

Code	Description	Finishes	Price (€)
ZASBS#AP ZASBS#PS	COLORURED hook for STEP-BY-STEP Towel rail L.32,5 x 4,0 cm for STEP-BY-STEP COLOURED	Tubes Colours* cat. C0, C1, C2, C3	
ZASBSG#AP ZASBSG#PS	GALVANIC hook for STEP-BY-STEP Towel rail L.32,5 x 4,0 cm for STEP-BY-STEP GALVANIC	Galvanic finish cat. G0, G1, G2, G3 and G5 (except brushed)	

Remote valve assembly – GVRFor more information on the choice of valves, see p. 312



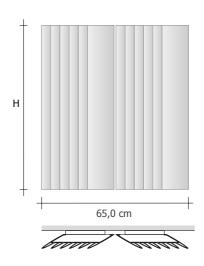
Code	Description	Finishes	Price (€)
GVR#1 GVRTG#1	RECESSED Valve that can be fitted with a thermostat and Lockshield assembly for REMOTE connection RECESSED thermostatic valve and Lockshield assembly for REMOTE connection*	Chromed Plated	
GVRC#1 GVRTC#1	RECESSED Valve that can be fitted with a thermostat and Lockshield assembly for REMOTE connection RECESSED thermostatic valve and Lockshield assembly for REMOTE connection*	Coloured Coloured	
Plated finishes:	See table of Tubes special finishes		

Colored Finishes: see categories CO, C1, C2 and C3 of the Tubes color chart * The price does not include the cost of the thermostatic head (see page 320)

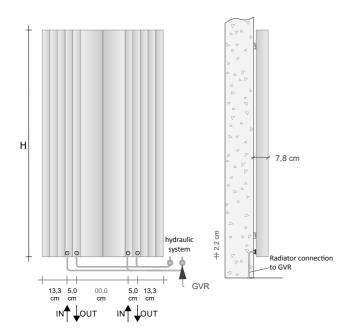
^{**} Standard colour: code BARG - Wrinkled White; code 907R - Wrinkled Grey Aluminium; code GRAN - Wrinkled Charcoal Metallic Grey; code 804R Wrinkled Copper Brown; code AVOR Wrinkled Ivory. NON-standard colours: All MATT finishes of Tubes colour chart with 25% additional charge on the standard finishes price.





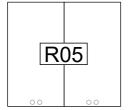


HYDRAULIC version



Rear connector R05

(DOUBLE connection at the rear as per the diagram below, supplied as standard without any additional charge, ONLY CONNECTION METHOD AVAILABLE in the DOUBLE Module version)



DOUBLE Standard Rear Connector available at no additional charge

Connection to the system via Remote Valve Assembly (GVR) supplied as an accessory.

Product code SBS2V#180R05STBARGR12

ADDITIONAL COLOUR CHARGES

SBS2V#180 Article code specified in the price table

BARG Colour/finish code specified in the Official TUBES COLOUR CHART

R12

Finishes and Anodizing see page. 5 or the colour table provided at the end of this price list.

SBS2V - STEP-by-STEP - DIVERGENT HYDRAULIC version

	н	L		out in Watts ED version	
DIVERGENT FLAPS	(cm)	(cm)	ΔT. 50°C	ΔT. 30°C	*Price (€)
fanna fannag					
SBS2V#120	120,0	65,0	802	418	
SBS2V#140	140,0	65,0	952	502	
SBS2V#160	160,0	65,0	1096	580	
SBS2V#180	180,0	65,0	1228	648	
SBS2V#200	200,0	65,0	1350	710	

^{*} Standard colouring: code BARG - Wrinkled White; code 907R - Wrinkled Aluminium Grey; code GRAN - Metallic Wrinkled Anthracite Grey; code 804R - Wrinkled Copper Brown; code AVOR - Wrinkled lvory.. Non-standard colours: all the MATT finishes on the Tubes colour table with 25% surcharge on the price of the standard colours.

Accessori STEP BY STEP



Hook code ZASBSG#AP...

Code	Description	Finishes	Price (€)
ZASBS#AP	COLORURED hook for STEP-BY-STEP	Tubes Colours* cat. C0, C1, C2, C3	
ZASBSG#AP	GALVANIC hook for STEP-BY-STEP	Galvanic finish cat. G0, G1, G2, G3 and G5 (except brushed)	

Remote valve assembly – GVRFor more information on the choice of valves, see p. 312



	Code	Description	Finishes	Price (€)
	GVR#1 GVRTG#1	RECESSED Valve that can be fitted with a thermostat and Lockshield assembly for REMOTE connection RECESSED thermostatic valve and Lockshield assembly for REMOTE connection*	Chromed Plated	
	GVRC#1 GVRTC#1	RECESSED Valve that can be fitted with a thermostat and Lockshield assembly for REMOTE connection RECESSED thermostatic valve and Lockshield assembly for REMOTE connection*	Coloured Coloured	
Plated finishes: See table of Tubes special finishes				

Colored Finishes: see categories CO, C1, C2 and C3 of the Tubes color chart * The price does not include the cost of the thermostatic head (see page 320)